

TYPE


BUILT FOR ONE PURPOSE - ACHIEVING YOUR SAFEST, MOST EFFICIENT RESPONSE.





RESPONSE YOU DON'T HAVE TO THINK TWICE ABOUT.

Medix Type I ambulances deliver the industry's highest possible performance value. Go safely, effectively, and efficiently with zero configuration fatigue.



THE **MEDIX DIFFERENCE**

- | Repeatable CNC manufacturing
- Identical unit commonality across fleets
- | Most manufactured parts available same-day
- Strong service and support

AL 171

171"x 96"x 74"

CHASSIS FORD F-550 | DODGE RAM 5500

TYPE 1

SUPERIOR STRUCTURAL INTEGRITY

Vacuum bonded with high-strength automotive adhesive and never double-sided tape.

One piece of aluminum; fully-formed doors.


TOP SPEED TO MARKET

Global distribution network.

Customized ambulance with best-in-class delivery.

MSV-II **170**

170" x 96" x 72" CHASSIS FORD F-450/550 | DODGE RAM 4500-5500





























medixambulance.com


(866) 971-4915

TYPE 1

MSV-II **157**

157" x 96" x 72"

CHASSIS **FORD F-450/550 | DODGE RAM 4500-5500**AVAILABLE ON A FORD F-450/550 SUPERCAB





TYPE 1

ME **153**

 $153" \times 94" \times 72"$ Chassis ford f-350/450 | Chevy C/K-3500 | Dodge ram 3500-4500



TYPE 1

ME RP90ES

146" x 90" x 68"

CHASSIS FORD F-350 | CHEVY C/K-3500 | DODGE RAM 3500







